# **Report Builder**

Lightcast Q2 2022 Data Set

March 2023

# **Parameters**

Select Timeframe: Mar 2021 - Feb 2023

:

Description	Des
Summary	Occ
Advertised Salary	Job
Advertised Wage Trend	Indu
Regions	Post
Skills	Skill
Certifications	Trer
Companies	Time

Descri	ntion
DESCII	puon

Occupations

Job Titles

Industries

**Posting Sources** 

Skill Subcategories

Trends

Timeseries

Regions:

Code	Description
E06000007	Warrington
E06000049	Cheshire East

Code	Description
E06000050	Cheshire West and Chester

**Lightcast Occupations:** 

Results should include

Code Description

23 Personal Services

Minimum Experience Required: Any

Education Level: Any

**Keyword Search:** 

Posting Type: Active Postings

#### **Job Postings Summary**

1,044 Unique Postings

2,328 Total Postings

2:1
Posting Intensity
Regional Average: 3:1

33 days Median Posting Duration Regional Average: 33 days

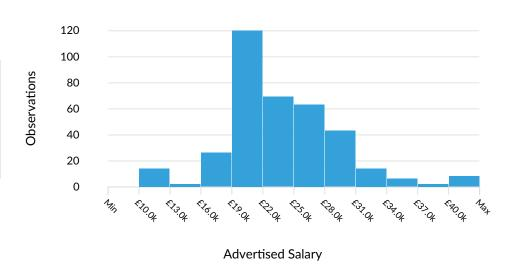
There were 2,328 total job postings for your selection from March 2021 to February 2023, of which 1,044 were unique. These numbers give us a Posting Intensity of 2-to-1, meaning that for every 2 postings there is 1 unique job posting.

This is close to the Posting Intensity for all other occupations and companies in the region (3-to-1), indicating that they are putting average effort toward hiring for this position.

#### **Advertised Salary**

There are 367 advertised salary observations (35% of the 1,044 matching postings).

£22.8k
Median Advertised Salary



# Advertised Wage Trend



£22.8k Median



# **Top Cities Posting**

City	Total/Unique (Mar 2021 - Feb 2023)	Posting Intensity	Median Posting Duration
Chester, Cheshire West and Chester	576 / 280	2:1	35 days
Warrington	313 / 165	2:1	32 days
Macclesfield, Cheshire East	375 / 124	3:1	29 days
Crewe, Cheshire East	319 / 100	3:1	34 days
Ellesmere Port, Cheshire West and Chester	136 / 65	2:1	31 days
Nantwich, Cheshire East	103 / 54	2:1	29 days
Wilmslow, Cheshire East	120 / 47	3:1	33 days
Knutsford, Cheshire East	76 / 43	2:1	31 days
Northwich, Cheshire West and Chester	87 / 41	2:1	33 days
Alderley Edge, Cheshire East	52 / 20	3:1	39 days
Congleton, Cheshire East	24 / 20	1:1	33 days
Tarporley, Cheshire West and Chester	44 / 19	2:1	33 days
Sandbach, Cheshire East	23 / 17	1:1	32 days
Malpas, Cheshire West and Chester	23 / 14	2:1	36 days
Neston, Cheshire West and Chester	13 / 9	1:1	17 days
Frodsham, Cheshire West and Chester	9 / 8	1:1	33 days
Middlewich, Cheshire East	7/6	1:1	25 days
Lymm, Warrington	15 / 4	4:1	42 days
Winsford, Cheshire West and Chester	5 / 4	1:1	43 days
Poynton, Cheshire East	7/3	2:1	33 days
Great Sankey, Warrington	1/1	1:1	n/a

### **Top Local Authorities Posting**

Local Authority	Total/Unique (Mar 2021 - Feb 2023)	Posting Intensity	Median Posting Duration
Cheshire West and Chester	893 / 440	2:1	33 days
Cheshire East	1,106 / 434	3:1	32 days
Warrington	329 / 170	2:1	32 days

### Top County/Unitary Authorities Posting

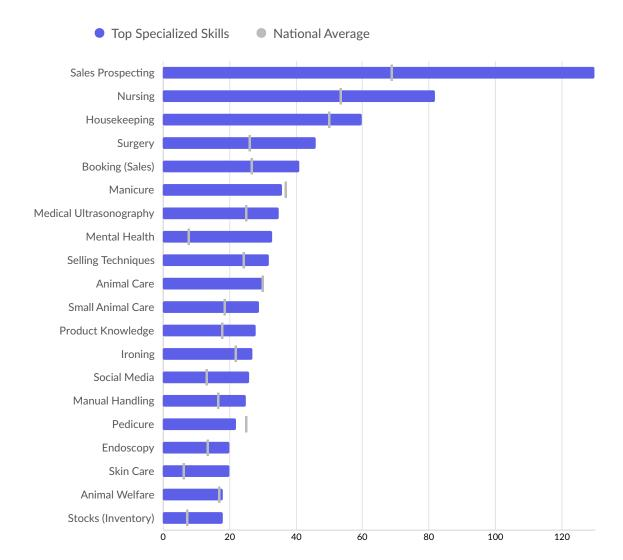
County/Unitary Authority	Total/Unique (Mar 2021 - Feb 2023)	Posting Intensity	Median Posting Duration
Cheshire West and Chester	893 / 440	2:1	33 days
Cheshire East	1,106 / 434	3:1	32 days
Warrington	329 / 170	2:1	32 days

### Top Gov't Office Regions Posting

Gov't Office Region	Total/Unique (Mar 2021 - Feb 2023)	Posting Intensity	Median Posting Duration
North West	10,386 / 5,484	2:1	33 days

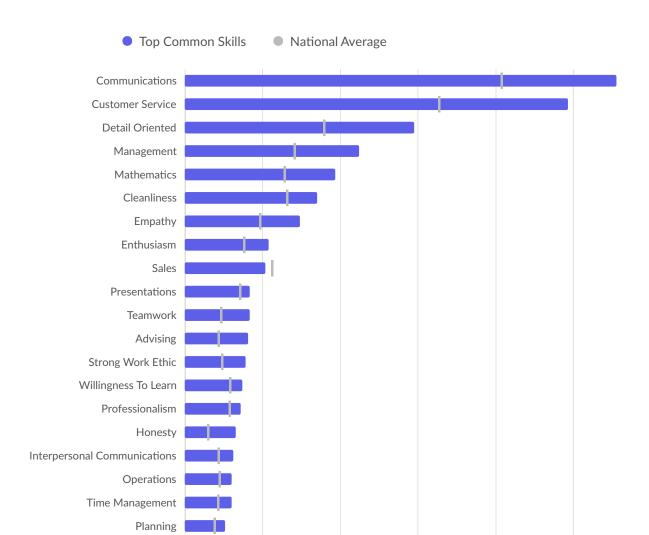
### **Top Countries Posting**

Country	Total/Unique (Mar 2021 - Feb 2023)	Posting Intensity	Median Posting Duration
England	90,396 / 44,953	2:1	33 days



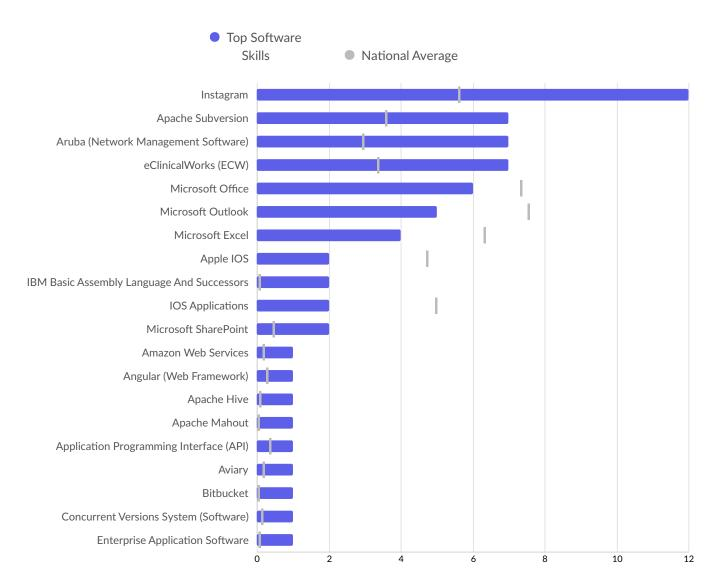
Top Specialized Skills	Unique Postings	National Average
Sales Prospecting	130	69
Nursing	82	53
Housekeeping	60	50
Surgery	46	26
Booking (Sales)	41	27
Manicure	36	37
Medical Ultrasonography	35	25
Mental Health	33	7
Selling Techniques	32	24
Animal Care	30	30
Small Animal Care	29	18
Product Knowledge	28	18
Ironing	27	22

Social Media	26	13
Manual Handling	25	16
Pedicure	22	25
Endoscopy	20	13
Skin Care	20	6
Animal Welfare	18	17
Stocks (Inventory)	18	7



Top Common Skills	Unique Postings	National Average
Communications	278	203
Customer Service	247	163
Detail Oriented	148	89
Management	112	70
Mathematics	97	64
Cleanliness	85	65
Empathy	74	47
Enthusiasm	54	38
Sales	52	56
Presentations	42	35
Teamwork	42	23
Advising	41	21
Strong Work Ethic	39	23

Willingness To Learn	37	29
Professionalism	36	28
Honesty	33	15
Interpersonal Communications	31	21
Operations	30	22
Time Management	30	21
Planning	26	19



Top Software Skills	Unique Postings	National Average
Instagram	12	6
Apache Subversion	7	4
Aruba (Network Management Software)	7	3
eClinicalWorks (ECW)	7	3
Microsoft Office	6	7
Microsoft Outlook	5	8
Microsoft Excel	4	6
Apple IOS	2	5
IBM Basic Assembly Language And Successors	2	0
IOS Applications	2	5
Microsoft SharePoint	2	0
Amazon Web Services	1	0

Angular (Web Framework)	1	0
Apache Hive	1	0
Apache Mahout	1	0
Application Programming Interface (API)	1	0
Aviary	1	0
Bitbucket	1	0
Concurrent Versions System (Software)	1	0
Enterprise Application Software	1	0

# **Top Certifications**

	Postings with Certification
Barber License	1
Cardiopulmonary Resuscitation (CPR) Certification	1
Diploma In Nursing	2
First Aid Certification	1
Functional Skills Qualification	45
IAT Level II Certification	1
Licensed Practical Nurse (LPN)	1
PRINCE2 (PRojects IN Controlled Environments 2)	1
Registered Nurse (RN)	3

# **Top Companies Posting**

Company	Total/Unique (Mar 2021 - Feb 2023)	Posting Intensity	Median Posting Duration
Co-operative Group	71 / 45	2:1	19 days
Carden Park Hotel Limited	43 / 22	2:1	36 days
Dignity Funerals	30 / 18	2:1	37 days
Pets At Home	23 / 18	1:1	32 days
Regis Corporation	45 / 17	3:1	13 days
Cvs Group Plc	19 / 15	1:1	19 days
Champneys Health Spa	85 / 14	6:1	31 days
The Bannatyne Group	76 / 14	5:1	38 days
Maria Mallaband Care Group	45 / 13	3:1	39 days
Mottram Hall	19 / 13	1:1	33 days
Spa Elite	16 / 13	1:1	40 days
Hc-One	49 / 12	4:1	n/a
Macclesfield College	15 / 12	1:1	40 days
Marriott International	37 / 12	3:1	33 days
Vet Seekers LTD	13 / 12	1:1	36 days
ClubCorp	72 / 11	7:1	51 days
Macdonald Hotels & Resorts	30 / 11	3:1	38 days
Mj Health	43 / 11	4:1	19 days
Dignity Funerals Ltd	12 / 9	1:1	32 days
Hand Picked Hotels	26 / 9	3:1	31 days
Redcurrant Limited	13 / 9	1:1	21 days
Champneys Day Spa	44 / 8	6:1	23 days
Francesco Group	13 / 8	2:1	24 days
Willows Veterinary Group	9 / 8	1:1	33 days
Appcast	24 / 6	4:1	11 days
Barchester Plc	41 / 6	7:1	30 days
Lightaget	Lightcast O2 2022 Data Sot Llightcast in		Page 13/35

Chester Zoo	10 / 6	2:1	45 days
Cottons Hotel & Spa	10 / 6	2:1	31 days
Funeral Partners Limited	9/6	2:1	26 days
Saks	22 / 6	4:1	51 days
Supercuts	32 / 6	5:1	13 days
Warrington Borough Council	9/6	2:1	30 days
Estée Lauder	15 / 5	3:1	41 days
Medivet Partnership LLP	6/5	1:1	14 days
Superdrug	11 / 5	2:1	22 days
Toni & Guy International Limited	7 / 5	1:1	17 days
Tur	5 / 5	1:1	44 days
Allsaints Limited	12 / 4	3:1	18 days
Bourne Leisure	8 / 4	2:1	31 days
Cheshire East Council	5 / 4	1:1	60 days
Getmyfirstjob Ltd	4 / 4	1:1	33 days
Levi Strauss	5 / 4	1:1	20 days
Medivet Group Limited	8 / 4	2:1	n/a
No More Kennels	4 / 4	1:1	43 days
Reaseheath College	7 / 4	2:1	13 days
Timpson	11 / 4	3:1	34 days
Valor Hospitality Europe Ltd	5 / 4	1:1	37 days
Warner Leisure Hotels	11 / 4	3:1	17 days
Anderson Funeral Directors Limited	4/3	1:1	35 days
Biaza	4/3	1:1	30 days

# **Top Posted Occupations**

Career Area	Total/Unique (Mar 2021 - Feb 2023)	Posting Intensity	Median Posting Duration
Personal Services	2,328 / 1,044	2:1	33 days

# **Top Posted Job Titles**

Job Title	Total/Unique (Mar 2021 - Feb 2023)	Posting Intensity	Median Posting Duration
Spa Therapists	516 / 144	4:1	37 days
Registered Veterinary Technicians	236 / 132	2:1	31 days
Hairdressers	143 / 95	2:1	31 days
Beauty Therapists	197 / 80	2:1	38 days
Laundry Assistants	238 / 80	3:1	33 days
Veterinary Nurses	164 / 51	3:1	30 days
Hair Stylists	130 / 47	3:1	35 days
Funeral Arrangers	58 / 39	1:1	23 days
Funeral Services Assistants	58 / 35	2:1	27 days
Barbers	42 / 29	1:1	44 days
Apprentices	31 / 28	1:1	51 days
Dog Groomers	19 / 17	1:1	32 days
Coroners	20 / 16	1:1	43 days
Kennel Assistants	16 / 15	1:1	32 days
Pet Sitters	18 / 15	1:1	17 days
Stylists	18 / 14	1:1	27 days
Nail Technicians	18 / 10	2:1	32 days
Animal Technicians	33 / 8	4:1	36 days
Health and Beauty Clerks	12 / 8	2:1	19 days
Laundry Managers	10 / 8	1:1	28 days
Housekeeping/Laundry Assistants	31 / 7	4:1	n/a
Directors of Professional Services	8/6	1:1	31 days
Dog Walkers	10 / 6	2:1	47 days
Funeral Directors	8/6	1:1	35 days
Animal Care Assistants	10 / 5	2:1	36 days
Aquarists	5 / 5	1:1	60 days
	11.1		D 1//05

Dog Handlers	6/5	1:1	22 days
Embalmers	5 / 5	1:1	26 days
Salon Stylists	15 / 5	3:1	41 days
Beauticians	4 / 4	1:1	29 days
Environmental Permitting Specialists	7 / 4	2:1	12 days
Personal Stylists	6 / 4	2:1	n/a
Animal Keepers	3/3	1:1	13 days
Apprentice Hair Stylists	3/3	1:1	22 days
Makeup Artists	4/3	1:1	n/a
Men's Stylists	4/3	1:1	35 days
Pet Stylists/Dog Groomers	3/3	1:1	19 days
Salon Assistants	4/3	1:1	33 days
Veterinary Assistants	4/3	1:1	19 days
Anaesthetic Practitioners	2/2	1:1	37 days
Anaesthetists	5 / 2	3:1	41 days
Automotive Repair Technicians	3 / 2	2:1	n/a
Barbers/Managers	3 / 2	2:1	33 days
Contact Center Trainers	3 / 2	2:1	32 days
Credit Assistants	5 / 2	3:1	n/a
Funeral Assistants	2/2	1:1	19 days
Funeral Director Assistants	3 / 2	2:1	8 days
Hair Stylists/Barbers	3 / 2	2:1	36 days
Intermediate Care Registered Nurses	12 / 2	6:1	39 days
Laundry Attendants	12 / 2	6:1	17 days

# **Top Industries**

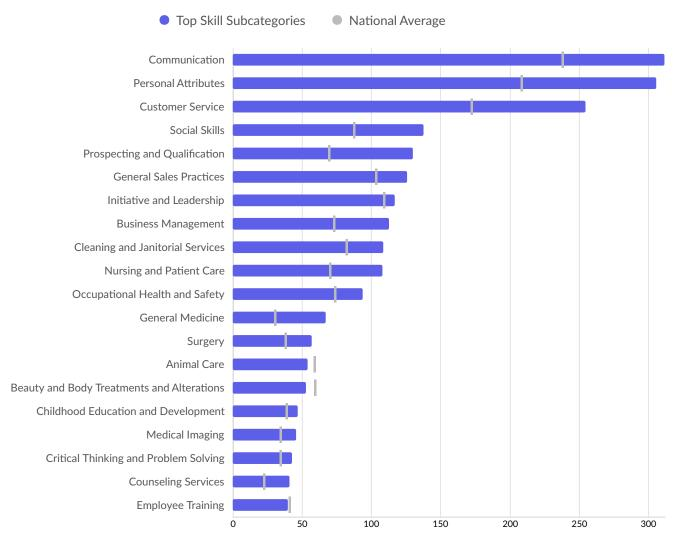
Other Personal Service Activities193 / 1272:1Accommodation286 / 1083:1Retail Trade, Except of Motor Vehicles and Motorcycles170 / 1012:1Employment Activities100 / 482:1Residential Care Activities152 / 434:1Veterinary Activities46 / 371:1Education60 / 332:1Sports Activities and Amusement and Recreation Activities153 / 295:1Food and Beverage Service Activities54 / 242:1Computer Programming, Consultancy and Related Activities36 / 182:1Activities of Head Offices; Management Consultancy Activities60 / 183:1Public Administrative, Office Support and Other Business Support10 / 91:1Activities13 / 82:1Other Professional, Scientific and Technical Activities12 / 82:1Human Health Activities57 / 87:1Architectural and Engineering Activities; Technical Testing and Analysis9 / 71:1Real Estate Activities7 / 61:1Construction of Buildings9 / 52:1Wholesale Trade, Except of Motor Vehicles and Motorcycles7 / 51:1		33 days 35 days 24 days 36 days 34 days
Retail Trade, Except of Motor Vehicles and Motorcycles  170 / 101  2:1  Employment Activities  100 / 48  2:1  Residential Care Activities  152 / 43  4:1  Veterinary Activities  46 / 37  1:1  Education  60 / 33  2:1  Sports Activities and Amusement and Recreation Activities  153 / 29  5:1  Food and Beverage Service Activities  54 / 24  2:1  Computer Programming, Consultancy and Related Activities  36 / 18  2:1  Activities of Head Offices; Management Consultancy Activities  60 / 18  3:1  Public Administrative, Office Support and Other Business Support  Activities  10 / 9  1:1  Office Administrative, Office Support and Other Business Support  Activities  13 / 8  2:1  Other Professional, Scientific and Technical Activities  12 / 8  2:1  Human Health Activities  57 / 8  7:1  Architectural and Engineering Activities; Technical Testing and Analysis  9 / 7  1:1  Real Estate Activities  10 / 6  2:1  Construction of Buildings  9 / 5  2:1  Wholesale Trade, Except of Motor Vehicles and Motorcycles  7 / 5  1:1	+	24 days 36 days 34 days
Employment Activities 100 / 48 2:1  Residential Care Activities 152 / 43 4:1  Veterinary Activities 46 / 37 1:1  Education 60 / 33 2:1  Sports Activities and Amusement and Recreation Activities 153 / 29 5:1  Food and Beverage Service Activities 54 / 24 2:1  Computer Programming, Consultancy and Related Activities 36 / 18 2:1  Activities of Head Offices; Management Consultancy Activities 60 / 18 3:1  Public Administration and Defence; Compulsory Social Security 22 / 17 1:1  Office Administrative, Office Support and Other Business Support 10 / 9 1:1  Activities 13 / 8 2:1  Other Professional, Scientific and Technical Activities 12 / 8 2:1  Human Health Activities 57 / 8 7:1  Architectural and Engineering Activities; Technical Testing and Analysis 9 / 7 1:1  Real Estate Activities 10 / 6 2:1  Construction of Buildings 9 / 5 2:1  Wholesale Trade, Except of Motor Vehicles and Motorcycles 7 / 5 1:1		36 days
Residential Care Activities 152 / 43 4:1  Veterinary Activities 46 / 37 1:1  Education 60 / 33 2:1  Sports Activities and Amusement and Recreation Activities 153 / 29 5:1  Food and Beverage Service Activities 54 / 24 2:1  Computer Programming, Consultancy and Related Activities 36 / 18 2:1  Activities of Head Offices; Management Consultancy Activities 60 / 18 3:1  Public Administration and Defence; Compulsory Social Security 22 / 17 1:1  Office Administrative, Office Support and Other Business Support 10 / 9 1:1  Legal and Accounting Activities 13 / 8 2:1  Other Professional, Scientific and Technical Activities 12 / 8 2:1  Human Health Activities 57 / 8 7:1  Architectural and Engineering Activities; Technical Testing and Analysis 9 / 7 1:1  Real Estate Activities 10 / 6 2:1  Construction of Buildings 9 / 5 2:1  Wholesale Trade, Except of Motor Vehicles and Motorcycles 7 / 5 1:1		34 days
Veterinary Activities 46 / 37 1:1 — Education 60 / 33 2:1 — Sports Activities and Amusement and Recreation Activities 153 / 29 5:1 — Food and Beverage Service Activities 54 / 24 2:1 — Computer Programming, Consultancy and Related Activities 36 / 18 2:1 — Activities of Head Offices; Management Consultancy Activities 60 / 18 3:1 — Public Administration and Defence; Compulsory Social Security 22 / 17 1:1 — Office Administrative, Office Support and Other Business Support Activities 13 / 8 2:1 — Construction and Accounting Activities 13 / 8 2:1 — Other Professional, Scientific and Technical Activities 12 / 8 2:1 — Human Health Activities 57 / 8 7:1 — Architectural and Engineering Activities; Technical Testing and Analysis 9 / 7 1:1 — Real Estate Activities 7 / 6 1:1 — Libraries, Archives, Museums and Other Cultural Activities 10 / 6 2:1 — Construction of Buildings 9 / 5 2:1 — Wholesale Trade, Except of Motor Vehicles and Motorcycles 7 / 5 1:1	+	
Education 60 / 33 2 : 1  Sports Activities and Amusement and Recreation Activities 153 / 29 5 : 1  Food and Beverage Service Activities 54 / 24 2 : 1  Computer Programming, Consultancy and Related Activities 36 / 18 2 : 1  Activities of Head Offices; Management Consultancy Activities 60 / 18 3 : 1  Public Administration and Defence; Compulsory Social Security 22 / 17 1 : 1  Office Administrative, Office Support and Other Business Support 10 / 9 1 : 1  Activities 13 / 8 2 : 1  Other Professional, Scientific and Technical Activities 12 / 8 2 : 1  Human Health Activities 57 / 8 7 : 1  Architectural and Engineering Activities; Technical Testing and Analysis 9 / 7 1 : 1  Real Estate Activities 7 / 6 1 : 1  Libraries, Archives, Museums and Other Cultural Activities 10 / 6 2 : 1  Construction of Buildings 9 / 5 2 : 1  Wholesale Trade, Except of Motor Vehicles and Motorcycles 7 / 5 1 : 1		25 days
Sports Activities and Amusement and Recreation Activities  Food and Beverage Service Activities  54 / 24 2 : 1  Computer Programming, Consultancy and Related Activities  36 / 18 2 : 1  Activities of Head Offices; Management Consultancy Activities  60 / 18 3 : 1  Public Administration and Defence; Compulsory Social Security  22 / 17 1 : 1  Office Administrative, Office Support and Other Business Support  Activities  10 / 9 1 : 1  Legal and Accounting Activities  13 / 8 2 : 1  Other Professional, Scientific and Technical Activities  12 / 8 2 : 1  Human Health Activities  57 / 8 7 : 1  Architectural and Engineering Activities; Technical Testing and Analysis  9 / 7 1 : 1  Real Estate Activities  7 / 6 1 : 1  Libraries, Archives, Museums and Other Cultural Activities  9 / 5 2 : 1  Wholesale Trade, Except of Motor Vehicles and Motorcycles  7 / 5 1 : 1		
Food and Beverage Service Activities  54 / 24 2:1  Computer Programming, Consultancy and Related Activities  36 / 18 2:1  Activities of Head Offices; Management Consultancy Activities  60 / 18 3:1  Public Administration and Defence; Compulsory Social Security  22 / 17 1:1  Office Administrative, Office Support and Other Business Support  Activities  Legal and Accounting Activities  13 / 8 2:1  Other Professional, Scientific and Technical Activities  12 / 8 2:1  Human Health Activities  57 / 8 7:1  Architectural and Engineering Activities; Technical Testing and Analysis  9 / 7 1:1  Real Estate Activities  7 / 6 1:1  Libraries, Archives, Museums and Other Cultural Activities  10 / 6 2:1  Construction of Buildings  9 / 5 2:1  Wholesale Trade, Except of Motor Vehicles and Motorcycles  7 / 5 1:1	-	51 days
Computer Programming, Consultancy and Related Activities 36 / 18 2:1  Activities of Head Offices; Management Consultancy Activities 60 / 18 3:1  Public Administration and Defence; Compulsory Social Security 22 / 17 1:1  Office Administrative, Office Support and Other Business Support 10 / 9 1:1  Legal and Accounting Activities 13 / 8 2:1  Other Professional, Scientific and Technical Activities 12 / 8 2:1  Human Health Activities 57 / 8 7:1  Architectural and Engineering Activities; Technical Testing and Analysis 9 / 7 1:1  Real Estate Activities 7 / 6 1:1  Libraries, Archives, Museums and Other Cultural Activities 10 / 6 2:1  Construction of Buildings 9 / 5 2:1  Wholesale Trade, Except of Motor Vehicles and Motorcycles 7 / 5 1:1	ı	38 days
Activities of Head Offices; Management Consultancy Activities 60 / 18 3 : 1  Public Administration and Defence; Compulsory Social Security 22 / 17 1 : 1  Office Administrative, Office Support and Other Business Support 10 / 9 1 : 1  Legal and Accounting Activities 13 / 8 2 : 1  Other Professional, Scientific and Technical Activities 12 / 8 2 : 1  Human Health Activities 57 / 8 7 : 1  Architectural and Engineering Activities; Technical Testing and Analysis 9 / 7 1 : 1  Real Estate Activities 7 / 6 1 : 1  Libraries, Archives, Museums and Other Cultural Activities 10 / 6 2 : 1  Construction of Buildings 9 / 5 2 : 1  Wholesale Trade, Except of Motor Vehicles and Motorcycles 7 / 5 1 : 1		23 days
Public Administration and Defence; Compulsory Social Security  22 / 17	-	33 days
Office Administrative, Office Support and Other Business Support Activities  Legal and Accounting Activities  13 / 8 2:1  Other Professional, Scientific and Technical Activities  12 / 8 2:1  Human Health Activities  57 / 8 7:1  Architectural and Engineering Activities; Technical Testing and Analysis  9 / 7 1:1  Real Estate Activities  7 / 6 1:1  Libraries, Archives, Museums and Other Cultural Activities  10 / 6 2:1  Construction of Buildings  9 / 5 2:1  Wholesale Trade, Except of Motor Vehicles and Motorcycles  7 / 5 1:1	+	23 days
Activities  Legal and Accounting Activities  Other Professional, Scientific and Technical Activities  Human Health Activities  Architectural and Engineering Activities; Technical Testing and Analysis  Real Estate Activities  7/6  1:1  Libraries, Archives, Museums and Other Cultural Activities  7/5  Construction of Buildings  Wholesale Trade, Except of Motor Vehicles and Motorcycles  7/5  1:1		38 days
Other Professional, Scientific and Technical Activities  Human Health Activities  57/8  7:1  Architectural and Engineering Activities; Technical Testing and Analysis  9/7  1:1  Real Estate Activities  7/6  1:1  Libraries, Archives, Museums and Other Cultural Activities  10/6  2:1  Construction of Buildings  9/5  2:1  Wholesale Trade, Except of Motor Vehicles and Motorcycles	+	24 days
Human Health Activities 57 / 8 7:1 — Architectural and Engineering Activities; Technical Testing and Analysis 9 / 7 1:1 — Real Estate Activities 7 / 6 1:1 — Libraries, Archives, Museums and Other Cultural Activities 10 / 6 2:1 — Construction of Buildings 9 / 5 2:1 — Wholesale Trade, Except of Motor Vehicles and Motorcycles 7 / 5 1:1		17 days
Architectural and Engineering Activities; Technical Testing and Analysis  9 / 7		44 days
Real Estate Activities 7 / 6 1 : 1 —  Libraries, Archives, Museums and Other Cultural Activities 10 / 6 2 : 1 —  Construction of Buildings 9 / 5 2 : 1 —  Wholesale Trade, Except of Motor Vehicles and Motorcycles 7 / 5 1 : 1 —	<del></del>	20 days
Libraries, Archives, Museums and Other Cultural Activities  10 / 6 2:1  Construction of Buildings  9 / 5 2:1  Wholesale Trade, Except of Motor Vehicles and Motorcycles  7 / 5 1:1		14 days
Construction of Buildings 9 / 5 2 : 1 — Wholesale Trade, Except of Motor Vehicles and Motorcycles 7 / 5 1 : 1 —	<del> </del>	32 days
Wholesale Trade, Except of Motor Vehicles and Motorcycles 7 / 5 1:1		45 days
		16 days
Specialized Construction Activities		27 days
Specialised Construction Activities 5 / 4 1:1		2 days
Activities Auxiliary to Financial Services and Insurance Activities 4 / 3 1:1		39 days
Services to Buildings and Landscape Activities 3 / 3 1:1	+	13 days
Social Work Activities Without Accommodation 4 / 3 1:1		n/a
Manufacture of Machinery and Equipment n.e.c. 2 / 2 1:1	+	26 days
Financial Service Activities, Except Insurance and Pension Funding 4 / 2 2:1	+	17 days
Rental and Leasing Activities 3 / 2 2:1	<del></del>	

Security and Investigation Activities	2/2	1:1	34 days
Creative, Arts and Entertainment Activities	2/2	1:1	n/a
Activities of Membership Organisations	2/2	1:1	n/a
Manufacture of Food Products	1/1	1:1	28 days
Manufacture of Wood and of Products of Wood and Cork, Except Furniture; Manufacture of Articles of Straw and Plaiting Materials	1/1	1:1	26 days
Civil Engineering	1/1	1:1	22 days
Scientific Research and Development	1/1	1:1	50 days

# **Top Posting Sources**

Website	Postings on Website (Mar 2021 - Feb 2023)
indeed.com	179
leisurejobs.com	141
dwp.gov.uk	138
careerbuilder.co.uk	111
findapprenticeship.service.gov.uk	93
starjobsearch.co.uk	60
simplyhired.co.uk	51
vetclick.com	37
fish4.co.uk	36
gumtree.com	33
reed.co.uk	32
careerjet.co.uk	31
cv-library.co.uk	28
e4s.co.uk	27
independent.co.uk	25
hairandbeautyjobs.com	24
jobisjob.co.uk	24
jobmedic.co.uk	22
carehome.co.uk	21
careerswithcvs.co.uk	14
bannatyne.co.uk	12
britishjobs.co.uk	11
indeed.co.uk	10
tiptopjob.com	10
hair2beautyjobsource.com	9
constructionjobs.co.uk	8
ivcevidensia.co.uk	8

jobrapido.com	8
joblift.co.uk	6
dejobs.org	5
jobs4network.co.uk	5
medivet.co.uk	5
monster.co.uk	5
allsaints.com	4
elcompanies.com	4
hiredonline.co.uk	4
successfactors.eu	4
adzuna.co.uk	3
ao-jobs.com	3
bournecareers.co.uk	3
cheshirewestandchester.gov.uk	3
jobs.nhs.uk	3
jobserve.com	3
jora.com	3
taleo.net	3
wvr.ac.uk	3
cheshireeast.gov.uk	2
eteach.com	2
greencore.com	2
healthjobsuk.com	2

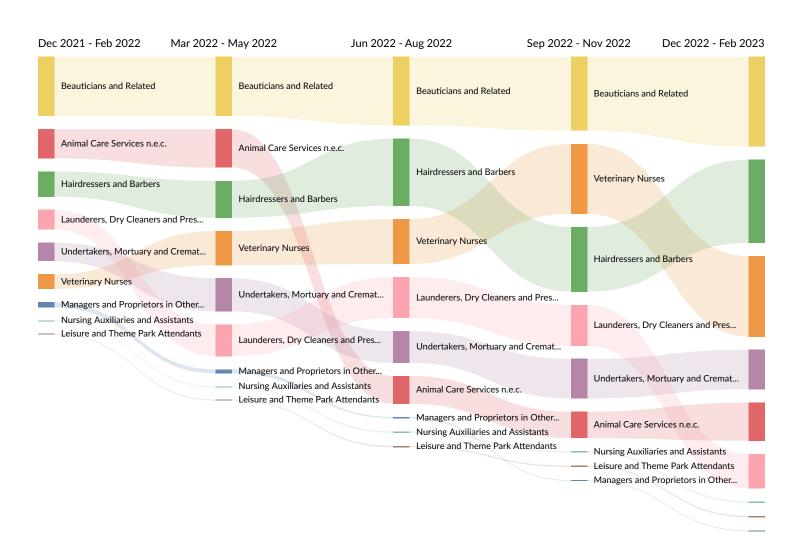


Communication312Personal Attributes306Customer Service255Social Skills138Prospecting and Qualification130	237 208 172 87
Customer Service 255 Social Skills 138	172 87
Social Skills 138	87
Prospecting and Qualification 130	
	69
General Sales Practices 126	103
Initiative and Leadership 117	109
Business Management 113	72
Cleaning and Janitorial Services 109	82
Nursing and Patient Care 108	69
Occupational Health and Safety 94	73
General Medicine 67	30
Surgery 57	37

Animal Care	54	58
Beauty and Body Treatments and Alterations	53	59
Childhood Education and Development	47	38
Medical Imaging	46	34
Critical Thinking and Problem Solving	43	34
Counseling Services	41	22
Employee Training	40	41

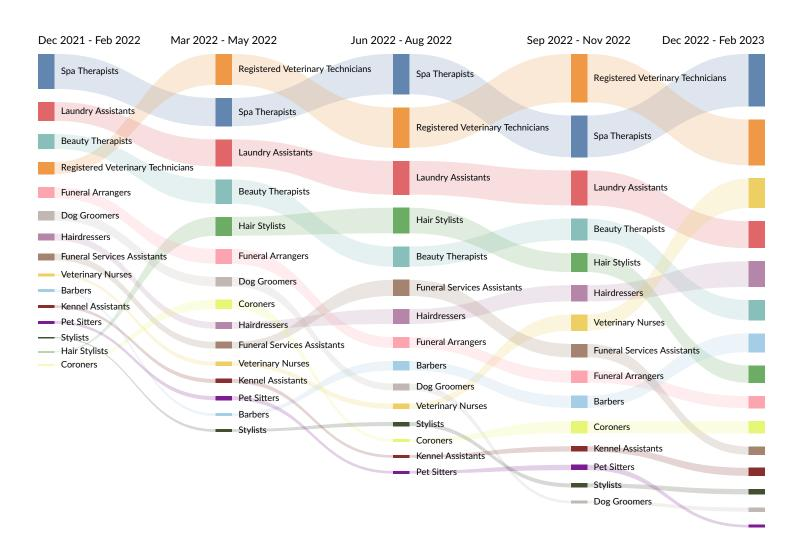
#### Occupation Trends in Job Postings by Quarter

The chart below captures the postings trend for the top 9 occupations posted for based on your filters.



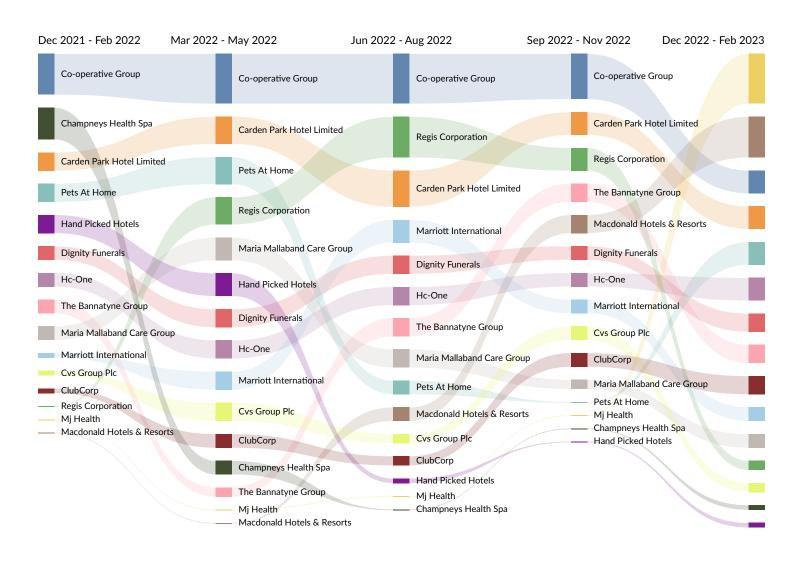
#### Job Title Trends in Job Postings by Quarter

The chart below captures the postings trend for the top 15 job titles posted for based on your filters.



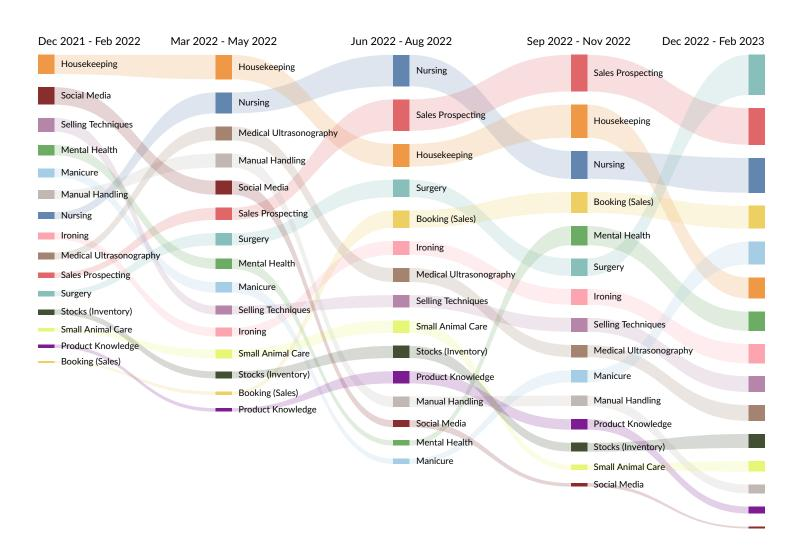
#### Company Trends in Job Postings by Quarter

The chart below captures the postings trend for the top 15 companies posted for based on your filters.



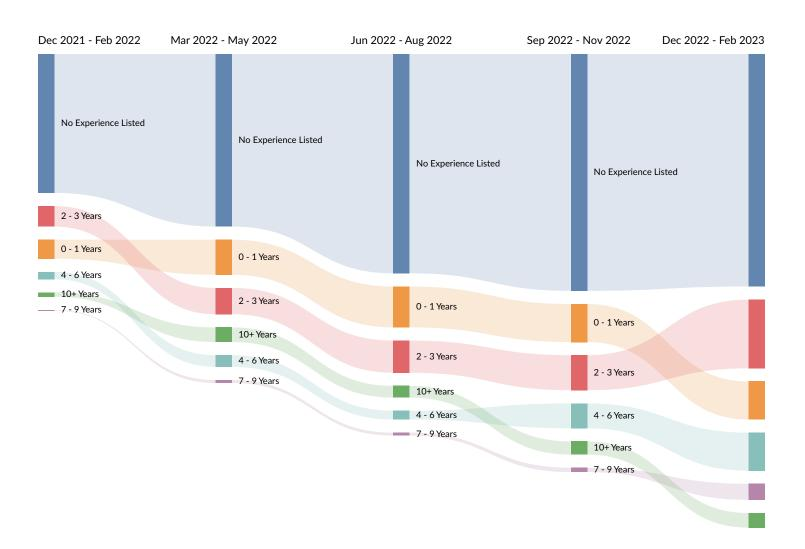
#### Skill Trends in Job Postings by Quarter

The chart below captures the postings trend for the top 15 skills posted for based on your filters.



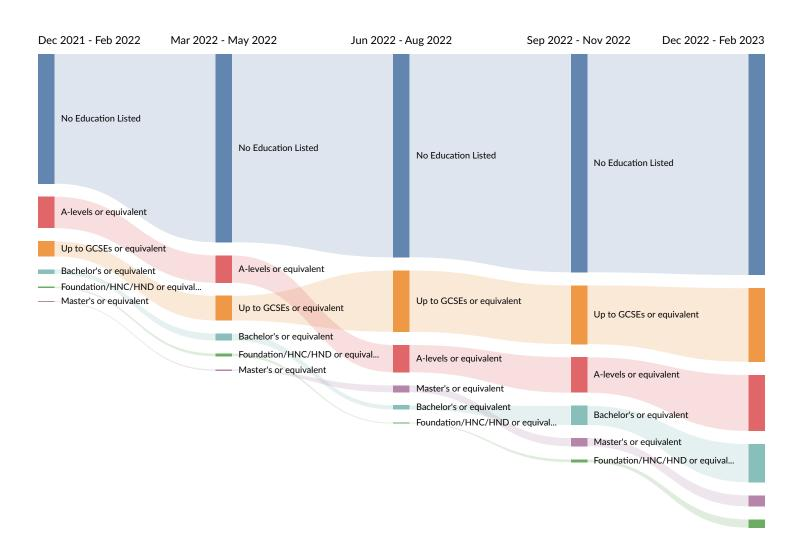
### Minimum Experience Requirement Trends in Job Postings by Quarter

The chart below captures the trend for the experience requirements by quarter shown in postings in your region based on your filters.



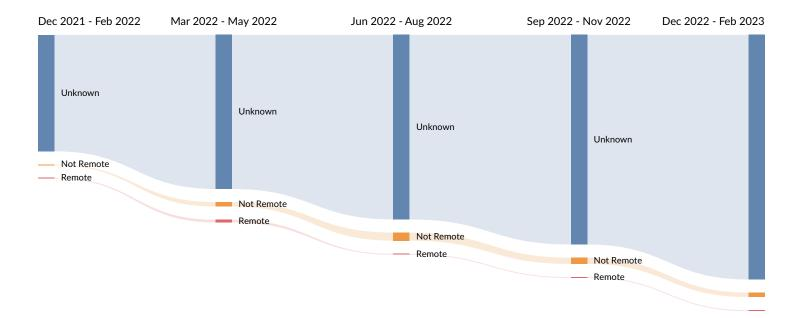
#### **Educational Requirement Trends in Job Postings by Quarter**

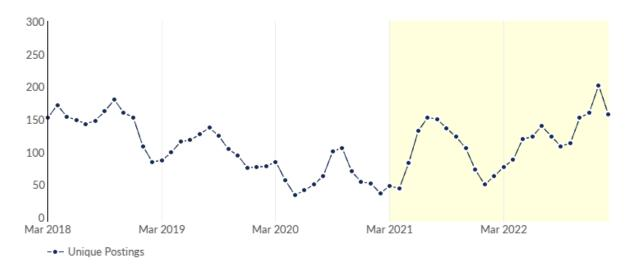
The chart below captures the quarterly trend for the educational requirements shown in postings in your region based on your filters.



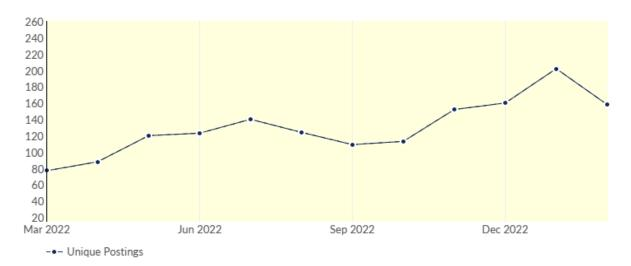
# Remote Trends in Job Postings by Quarter

The chart below captures the remote posting trends based on your filters.



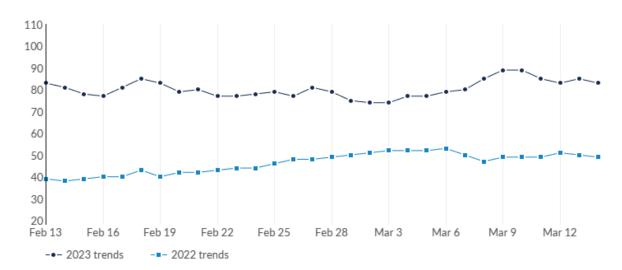


Month	Unique Postings	Posting Intensity
Feb 2023	158	2:1
Jan 2023	202	2:1
Dec 2022	160	3:1
Nov 2022	152	3:1
Oct 2022	113	3:1
Sep 2022	109	3:1
Aug 2022	124	2:1
Jul 2022	140	2:1
Jun 2022	123	2:1
May 2022	120	2:1
Apr 2022	88	2:1
Mar 2022	77	2:1



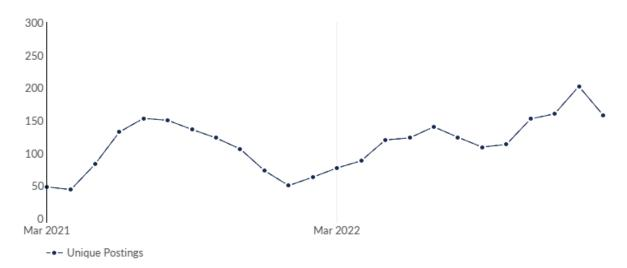
Month	Unique Postings	Posting Intensity
Feb 2023	158	2:1
Jan 2023	202	2:1
Dec 2022	160	3:1
Nov 2022	152	3:1
Oct 2022	113	3:1
Sep 2022	109	3:1
Aug 2022	124	2:1
Jul 2022	140	2:1
Jun 2022	123	2:1
May 2022	120	2:1
Apr 2022	88	2:1
Mar 2022	77	2:1

This view displays the most recent 30 days of job postings activity to show near-term trends. It does not reflect your timeframe.



Day	Unique Postings	Last Year's Unique Postings	% Change
February 13, 2023	83	39	+112.8%
February 14, 2023	81	38	+113.2%
February 15, 2023	78	39	+100.0%
February 16, 2023	77	40	+92.5%
February 17, 2023	81	40	+102.5%
February 18, 2023	85	43	+97.7%
February 19, 2023	83	40	+107.5%
February 20, 2023	79	42	+88.1%
February 21, 2023	80	42	+90.5%
February 22, 2023	77	43	+79.1%
February 23, 2023	77	44	+75.0%
February 24, 2023	78	44	+77.3%
February 25, 2023	79	46	+71.7%
February 26, 2023	77	48	+60.4%
February 27, 2023	81	48	+68.8%
February 28, 2023	79	49	+61.2%
March 1, 2023	75	50	+50.0%
March 2, 2023	74	51	+45.1%

March 3, 2023	74	52	+42.3%
March 4, 2023	77	52	+48.1%
March 5, 2023	77	52	+48.1%
March 6, 2023	79	53	+49.1%
March 7, 2023	80	50	+60.0%
March 8, 2023	85	47	+80.9%
March 9, 2023	89	49	+81.6%
March 10, 2023	89	49	+81.6%
March 11, 2023	85	49	+73.5%
March 12, 2023	83	51	+62.7%
March 13, 2023	85	50	+70.0%
March 14, 2023	83	49	+69.4%



Month	Unique Postings	Posting Intensity
Feb 2023	158	2:1
Jan 2023	202	2:1
Dec 2022	160	3:1
Nov 2022	152	3:1
Oct 2022	113	3:1
Sep 2022	109	3:1
Aug 2022	124	2:1
Jul 2022	140	2:1
Jun 2022	123	2:1
May 2022	120	2:1
Apr 2022	88	2:1
Mar 2022	77	2:1

# **Appendix A - Data Sources and Calculations**

### **Lightcast Job Postings**

Job postings are collected from various sources and processed/enriched to provide information such as standardized company name, occupation, skills, and geography.